CONFERENCE | FORUM SYSTEM | 9000




THE IDEAL SOLUTION FOR:

COUNCIL CHAMBERS
(CITY, COUNTY, REGIONAL
GOVERNMENT)

CONGRESS CENTRES

BOARD OF DIRECTORS MEETINGS
(BANKS, INSURANCE FIRMS, ETC.)

PARLIAMENTARY CHAMBERS




DIGITAL CONFERENCE AND VOTING MANAGEMENT SYSTEM

Forum 9000 is a totally digital conference system regulating participations with additional possibilities of voting, audio and video broadcasting, streaming and recording as well as simultaneous translation.

120 consoles FMS 9411-S on 4 lines can be connected to the main unit FMU 9100 and, thanks to the FPS 9600 additional power supply unit, the system is expandable up to 250 consoles. The installation is extremely quick and easy by means of CAT5 UTP cables, without using boosters or splitters. Forum 9000 offers the possibility to assign various functions (chairman, secretary, delegate) in every moment to every microphone set without modifying the system hardware. Moreover, through the use of chip-cards inserted into the microphone set, the system can upload data, log in and check the presences during conference and voting. It is also possible to transmit the video, the synoptic view and the voting results on a LCD, plasma or video projector.

Forum 9000 is designed according to IEC 60914 standard.





The system can operate in two ways:

- 1) Stand-alone: the main unit can manage basic functions;
- 2) Computer expanded: the system is managed by a PC Graphical User Interface that allows to use a lot of additional powerful functions.

Four different conference modes are possible:

- 1) Free discussion;
- 2) Automatic discussion;
- 3) Automatic Timed discussion;
- 4) Managed discussion from PC or from Chairman/Secretary console.

One of two voting modes can be selected:

- 1) Evident;
- 2) Confidential.

Voting management options are various and can be customized (as described later) as the visualization of data and operations. Additional tools are available, for example: the confirmation of the presence before voting, a progressive control of voting (different for evident and confidential voting), the assignment of different weight to votes and the quorum that can be expressed in a numerical way or in percentage.

FORUM | CENTRAL 9000 | UNIT



FMU 9100

p/n 171.80.001

The central unit allows to connect and manage digitally up to 120 consoles on four lines (30 each) by means of CAT5 UTP cable. Through the FPS 9600 additional power unit is possible to connect up to 250 microphone consoles. An audio reinforcement system can be connected through 4 LINE level outputs and turned off or attenuated with the insertion of groups of microphones; a recorder and a remote conference audio system can also be connected as well, as a personal computer through USB or RS232. Moreover, it has two inputs MIC/LINE that can be set by PC with priority or in mixing mode over the other consoles. It includes a Smartcard reader/writer in order to set up the features of every microphone set and to activate the available options. The main unit, operating in stand-alone mode, allows to use the system for a basic conference and voting thanks to its

graphical backlit display and the interactive pushbuttons. It allows the monitoring of the conference by means of a loudspeaker monitor or from the 6,3 mm jack headphone output, available on the frontal panel. It allows to simply recall recorded presets corresponding to several configurations of different conference halls or to other uses of the same room, activating different numbers of microphone units, eventually assigning various features to the same one (Secretary, Chairman, Delegate), or again various operation modalities (e.g. free or timed conference, with or without Smartcard, with right or not of voting, a various number microphone units that can be turned on at the same time, etc.).

It allows the monitoring of the conference by means of a loudspeaker monitor or from the 6,3 mm jack headphone output, available on the front panel.





SPECIFICATIONS FMU 9100		
SUPPLY VOLTAGE	AUTOMATIC 115 / 230 V ± 10%	
POWER CONSUMPTION	MAX 350 W	
FREQ. RESPONSE	70 Hz TO 15 kHz	
CROSSTALK ATTENUATION	>90 dB	
DYNAMIC RANGE	>90 dB	
AUTOMATIC GAIN REDUCTION:		
2 ACTIVE MICROPHONES	3 dB	
5 ACTIVE MICROPHONES	6 dB	
WORKING CONDITIONS	FIXED/TRANSPORTABLE	
TEMPERATURE RANGE	-20 \div +55°C (OPERATING -10 \div +50°C)	
RELATIVE HUMIDITY	90%	
DIMENSIONS	430 X 140 X 370 MM	
WEIGHT	11.5 Kg	
CONTROL	1 ON/OFF BUTTON WITH LED	
	1 BACK-LIT GRAPHIC DISPLAY 128X64 PIXEL	
	5 INTERACTIVE MULTI-FUNCTION KEYS	
	2 VOLUME KEYS	
INPUT	2 MIC/LINE WITH VOX (CONFIGURABLE)	
	1 SMART CARD READER/RECORDER	
	1 GPI	
OUTPUT	4 ADJUSTABLE LINE	
	1 TAPE OUT	
	1 AUDIO FOR REMOTE CONFERENCE	
IN/OUT	4 CONSOLE LINES	
	1 USB	
	1 RS232	
	2 INTERPRETER CONSOLE LINES	
	(UP TO 15 SIS 2411X PER LINE)	
CONNECTIONS AND WIRES	RJ45 / CAT5 UTP	





FORUM | MICROPHONE 9000 | SET

MICROPHONE SET

FMS 9411-S FMS 9411-SL FMI 9412

p/n 171.80.028

p/n 171.80.038

p/n 171.80.039

A unique microphone set is configurable as Delegate/Chairman/Secretary. Every microphone set, made in grey antracite zinc-aluminium die cast alloy (also suitable for semi flush mount installation), is equipped with a hypercardioid professional microphone with luminous ring on gooseneck indicating its activation. Every microphone set has a high efficiency, high quality neodymium loudspeaker which is automatically attenuated when the microphone or the neighbours ones are turned on, in order to reduce the acoustic feedback. The signal of the microphone is not affected by mobile phones transmissions. Every console is provided with an headphone output, a LINE output and a microphone input to allow maximum operation comfort. The user interface is intuitive and it is composed by

a Smart-Card reader/writer, two multi-function talk push-buttons associated to LEDs, two buttons for adjusting the output volume of the local loudspeaker (or headphones) and 5 contextual keys assigned time to time to icons on the graphic display for conference and voting. The use of a Smart-Card is fully supported by the display that interacts with the user, providing useful information (wrong card, card to use on another microphone unit, etc). The FMI 9412 presents all the features of the standard FMS 9411-S but is only for flush mount installations.

The FMS 9411-SL presents all the features of the standard FMS 9411-S console but it is equipped with a 60 cm (23.62") gooseneck microphone to provide more comfort if the speaker stands up while talking.



FMS 9411-S





MI 9412

THE SAME MICROPHONE UNIT CAN ASSUME THE VALENCE OF DELEGATE, CHAIRMAN OR SECRETARY.

- Delegate: beyond the functions already mentioned, the microphone unit allows to activate and to deactivate the microphone, to insert the "mute" function, to reserve for speaking, to confirm the presence, to vote. Results of the voting, messages sent from PC, hour and date, residual speech time, position in the list of talkers will be also displayed.
- Secretary: it works as a delegate with the possibility to assign the management of the conference and/or

- voting, but without the priority performance which is reserved to the Chairman only. Secretary set-up allows mixing mode activation.
- Chairman: beyond the functions already mentioned the microphone unit allows to set up the kind of conference and to manage its modality, to demand presences and to manage the voting, to recall the attention of the participants and to invite the Delegate to finish talking.

SPECIFICATIONS FMS 9411-S - FMS 9411-SL - FMI 9412 MICROPHONE PROFESSIONAL ELECTRET **DIRECTIVITY HYPERCARDIOID** FREQ. RESPONSE 70 Hz ÷ 18 kHz LOUDSPEAKER 1W, HIGH QUALITY, HIGH EFFICIENCY WITH NEO MAGNET DISPLAY GRAPHIC TYPE 128 X 64, BACK-LIT LED STATUS TALK / BOOK / MUTE / SPEAK-SLOWLY LED RING ON GOOSENECK MICROPHONE CONTROL 2 VOLUME KEYS LOUDSPEAKER / HEADPHONE 2 TALK / BOOK / MUTE BUTTONS 5 CONTEXTUAL MULTI-FUNCTION KEYS LANGUAGES MULTIPLE LANGUAGES CAN BE DISPLAYED IN/OUT CONNECTIONS 1 IN RJ45 1 IN MIC 1 OUT RJ45 1 OUT HEADPHONES 1 OUT LINE 1 SMART-CARD READER / WRITER **DIMENSIONS** 240 X 60 X 150 MM - 290 X 100 X 120 MM (FMI 9412) WEIGHT 1.7 Kg

NOTE: SEMI-FLUSH MOUNTING FACILITY.

ADDITIONAL POWER SUPPLY UNIT

FPS 9600

p/n 171.80.036

The FPS 9600 power supply unit allows to connect up to 60 FMS 9411-S microphone consoles on each of the 4 FMU 9100 master unit outputs.


The FPS 9600 must be used on each line with more than 30 microphone consoles or on lines where the cable is longer than 130 metres.



- The connection of the FPS 9600 is made through cat
 5e or 6 with RJ 45 connectors
- Main switch on the rear panel
- 3 LED indicators report the power supply status
- Power supplier is powered by AC Mains 115/230 W (auto-range)



FORUM | MANAGEMENT 9000 | SOFTWARES



MANAGEMENT SOFTWARE

FSW 9010 - C

p/n SW38001

The management system software is extremely simple to use and allows a wide range of functions and graphics customisation. The synoptic diagram of the hall can be freely shaped: it is possible to create a structure, to place microphone units in an interactive way, to assign several functions to each microphone unit, to associate name and features of the delegates (loadable data from PC or from smart card) to every console, to save an recall configurations.

All audio levels and configurations can be controlled. FSW 9010-C allows to set the conference and the details of the operating modes such as active channels (up to 5 at the same time), talking time, warning signals, reference times, the queue (it can be modified by the software manager). This powerful software permits to fully handle the conference by PC, activating and deactivating consoles, muting the microphones and enabling the external microphones directly connected on the main unit AUX inputs.

- Software windows can be customized
- Free updates will be sent via email
- Forum software can be controlled through touch screen computers

VOTING SOFTWARE

FSW 9020 - V

p/n SW38002

(requires FSW9010-C)

The voting allows to manage different parameters:

it permits to introduce a quorum to be reached, to enable/disable the voting, to demand for presence confirmation to establish the voting mode if evident or confidential, free or timed. It also allows to show, save and print the graphic of the voting results.

FSW 9020-V allows to manage an agenda in which the arguments of the session are indicated, with the possibility to memorize and to recall an unlimited number of topics, to edit, import and save the day running order as well as the voting type and results for every argument of the session. Furthermore it is possible to compile a session log, to record and print the participants list with any detail. It allows to display to the audience (through a screen or a projector) the main slides during the conference: synoptic diagram, reservations list, topics, talker generality and numeric results of the voting, using histograms or pie-diagrams.





CAMERA CONTROL SOFTWARE

FSW 9030 - D

p/n SW38003

(requires FSW9010-C)

This is a management software tool for interfacing and control Dome Cameras. It is used to recall preset positions previously memorized in the Dome Camera, according to the active microphone consoles. It requires the use of a Dome Camera which is controllable using the PELCO-D protocol, connected to the PC by a dedicated RS 485 serial connection. The software permits to drive the camera from the PC and to simply and quickly store the preset selections, directly clicking on the FSW 9010-C conference software synoptic screen.

Combined with the RCF audio/video matrix FVM 9844, the software FSW 9030-D is able to manage up to 4 FDC 9900 Dome Cameras, from the memorization of the presets into the Dome Camera to the Matrix management. It makes possible to obtain switching and smooth video transitions between the Dome Cameras, according to the microphone sets locations.

AUDIO RECORDING SOFTWARE

FSW 9040 - R

p/n SW38004

(requires FSW9010-C)

This is used for the indexed audio recording of the speakers in digital format on the same PC used to manage the conference. The graphic interface is simple and intuitive. The audio files created have a standard ".wav" format (not compressed) and can be easily copied onto CD-ROM or any other storage support.

Each microphone intervention records the speaker data with time details including the duration of the intervention. The recordings can be replayed following each criterion or index by using the software FSW 9040-R.

The audio files can also be reproduced in sequence using a number of widely available software packages.

FORUM | COMPONENTS 9000

SYSTEM TECHNICAL **OVERVIEW**

The system is wired with reliable, convenient and easily available CAT5 UTP cables and RJ45 connectors. Boosters or splitters are not required: all the consoles can be connected to the 4 input lines of the Forum main unit, according to the hall architecture and the layout of the chairs.

Software diagnostic and some LEDs help the installer to control the system connections and its activation. The loudspeaker and headphone jack placed on the front panel of the main unit always allow to monitor the audio signal. These features make the installation quick and easy.

The software allows to number the connected consoles automatically, to recognize and select the console from its position in a univocal way (thanks to the LED close to the microphone end), to keep the management of each console and the entire configuration of the synoptic diagram as simple as possible. The removal, the substitution and the addition of one or more consoles can be carried out without having to reconfigure the entire system.

The system offers the possibility to assign various functions (chairman, secretary, delegated) to every microphone set in every moment, without modifying the system hardware. Every microphone unit can also be semi flush-mounted.



DOME CAMERA FDC 9900

p/n 171.80.003

Dome Camera with high speed movement. PAL system with PELCO D switching protocol. CCD 1/4" and 18X optical zoom.

- Sensitivity 0.01 Lux
- Resolution 752H X 582V
- Auto-focus, auto-iris, automatic white balancing
- Memorization of 128 preset
- Horizontal speed 0 300°/sec; vertical 0 - 120°/sec
- Power unit supplied
- Supplied with accessories for ceiling mounting, semi-flush or flush
- AV streaming available

SWITCHING MATRIX

FVM9844

p/n 171.80.012

Audio/video switching matrix with 4 inputs and 4 outputs with front panel or RS 232 serial controls (using FSW 9030-D software). It has a number visible indicators, auxiliary outputs for audio and video signal monitoring, BNC type video connections and RCA type audio connections.

- Power supply 230VAC
- 1U 19" rack



CABLE KIT FCAKIT - S

p/n 171.80.004

Kit with 6 pieces CAT5E UTP cables 2.5 m each with RJ45 connectors and 2 pieces RJ45<>RJ45 joint. Grey cover.

CABLE KIT FCAKIT - L

p/n 171.80.005

Kit with 6 pieces CAT5E UTP cables 10 m each with RJ45 connectors and 2 pieces RJ45<>RJ45 joint. Grey cover.

REEL FCA100 - BROWN

p/n 171.80.008

Reel 100 m CAT5E FTP LSOH cable with dark brown RAL 8011 cover.

REEL FCA100 - BLACK

p/n 171.80.007

Reel 100 m CAT5E FTP LSOH cable with black cover.

SMART CARD KIT FSC CARD p/n 171.80.006

Kit of 12 Smart Card (32 kbyte chip).

SMART CARD KIT FSC CARD

p/n 171.80.006

Kit of 12 Smart-Card (32 kb chip). The cards are customizable with logos or text. It is possible to insert a magnetic strip in the cards for presence detector.



TRANSLATION | FORUM SYSTEM | 2000



THE IDEAL SOLUTION FOR:

CONGRESS CENTRES

AUDITORIUMS

BOARD OF DIRECTORS MEETINGS

PARLIAMENTARY CHAMBERS

CONVENTIONS



SIMULTANEOUS TRANSLATION SYSTEM

With the FORUM 2000 simultaneous translation system RCF introduces not only a state of the art technology but also a new way to think, install, configure and use an interpretation system. In fact Forum 2000 uses a digital wireless ultrahigh-frequency transmission with double encryption to always operate with maximum privacy and safety. The speech intelligibility and clarity are of the highest standards expected from a fully digital system. The RCF wireless technology utilizes a twin antenna (diversity) approach combined with an exclusive algorithm that guarantee a perfect coverage without shadow-areas and interference. All this is possible through a couple of discrete transmitting antennas which can be installed in a corner of the hall, connected to the transmitting unit which is the heart of the Forum 2000 system. The antennas are very compact and they can even be over-painted to perfectly match the decor of the hall. The radio transmission is not affected by bright ambient light conditions, offering always the maximum audio performance.

RCF Forum 2000 can be configured to manage up to 10 languages, 3 interpreters per booth and allows the operation of up to ten Forum 2000 independent systems in the same building location thanks to the 99 digital radio channels available. All wirings necessary to link the different hardwares are, following the RCF Forum philosophy, of simple CAT 5 UTP cable technology.





SPECIFICATIONS SIS 2411X

MAIN SUPPLY	70 Vdc THROUGH FMU 9100
ABSORPTION CURRENT	30 mA
AUDIO SPECIFICATIONS	
AUDIO OUTPUT POWER	0,5 W @ 16 Ohm (HEADPHONE)
	1 W @ 8 Ohm (SPEAKER)
S/N RATIO	85 db din Audio
FREQ. RESPONSE	20 - 13 kHz +/-1dB
MICROPHONE	REMOVABLE ELECTRET TYPE
	WITH DYNAMIC COMPRESSION
HEADPHONE OUTPUT	MONO 6,3 MM JACK AND 3,5 MM JACK
DISPLAY	DOUBLE DISPLAY, GRAPHIC WITH BACKLIGHT
N° MANAGED LANGUAGES	10
N° SIS 2411X PER BOOTH	3 (CONNECTED TO THE FMU 9100)
MAX CONNECTION DISTANCE	80 METER FROM THE FMU 9100

NOTE: FIRMWARE UP-GRADABLE FROM FMU 9100.



■ INTERPRETER CONSOLE TRANSLATOR

SIS 2411 - X

p/n 171.80.017

The SIS 2411X interpreter set is intuitive to use and it has been designed into a strong metal die-cast construction, with detachable gooseneck microphone on XLR5 connector.

Wiring to FMU 9100 main unit is quick and simple through category 5 UTP cable and RJ45 connectors. Up to three SIS 2411X sets can be used in every interpreter booth.

The two LCD graphic displays respectively for input and output languages and the related encoder allow the quick configuration of input and output presets. The accurate construction permits semi-flush-mounting installation as well. SIS 2411X has a built in monitor speaker, double headphone connector (Jack 6,3 mm and jack 3,5 mm) and all controls and features required to meet the international standard ISO 2603.



INTERPRETER HEADPHONES SHI 2612

p/n 171.80.016

FORUM | RADIO TRANSMITTING 2000 | UNIT



RADIO TRANSMITTING UNIT STU 2200 p/n 171.80.021

STU 2200 is the digital radio transmitting unit of the Forum 2000 system. It has to be connected to the system main unit FMU 9100, able to directly manage the Forum 9000 microphone sets or to interface any analogue system like RCF Forum 6000 or even a simple mixer-preamplifier, through one CAT 5 UTP cable.

STU 2200 sends "by UHF radio frequencies" the floor language and the translated languages with proper data encryption, in order to guarantee privacy and total safety.

It has a graphic display with related keys to simply select among the 99 available channels, in case two or more FORUM 2000 systems work together in close environments like a congress centre.

The STU 2200 has four built-in digital transmitter modules; one or two 3-channel extension kits STM

SPECIFICATIONS STU 2200

MAINS SUPPLY

TRANSMISSION BIT RATE

STANDARD ELECTRICAL

CHARACTERISTICS

OUTPUT SIGNAL

	POWER CONSUMPTION	150 W
	RF CHARACTERISTICS	
ı	OPERATING FREQ. RANGE	UHF: 800 TO 869,3 MHz
	MAX NUMBER OF TX PER UNIT	10
	RF OUTPUT	4
	RF OUTPUT CONNECTOR	BNC
	MAX NUMBER OF ANTENNA	4
	DISTRIBUTION	1 ANTENNA EVERY 3 TX
		+ 1 ANTENNA FOR FLOOR LANGUAGE
	ANTENNA	YAGI 9 dB GAIN
	TRANSMITTER TYPE	PLL SYNTHESIZER
	RF OUTPUT POWER	+ 11 dBm +/- 1 dB ON 50 Ohm
	CHANNEL PER TRANSMITTER	99
	CHANNEL SPACING	700 kHz
	TYPE OF TRANSMISSION	DIGITAL TYPE, RETURN TO ZERO
İ	TYPE OF MODILI ATION	CMESK BT U 3

230 / 115 Vac AUTO - CHANGE

NOTE: FIRMWARE UP-GRADABLE FROM PC THROUGH USB / SMART CARD FOR DATA LOADING / EASY CONNECTION TO THE CENTRAL UNIT FMU 9100 AS A STANDARD CONSOLE / TERMINATION IN CASE OF LAST UNIT OF A CASCADE CONSOLE.

96 kBit/s

ETSI 300 422

DIGITAL AUDIO ENCRYPTED WITH TELEMETRY

2203 can be plugged-in to manage up to 10 channels if more languages are needed.

The transmitter has a USB port to allow an intuitive configuration through a PC.

High performance antennas are provided to easily and quickly cover an area of up to 6.000 to 10.000 sq. metres.



FORUM | PORTABLE 2000 | RECEIVER

PORTABLE RECEIVER SDR 2599

p/n 171.80.023

The SDR 2599 receiver is a robust compact lightweight construction, intuitive to use and fitted with just the essential push-button commands for channel and volume selection.

The high contrast type display is visible in any light condition. When no signal is detected and the headphone is not connected the receiver is automatically switched off.

The audio quality always offers high voice intelligibility and the RCF digital UHF system guarantees noiseless reception without gaps. It is fitted with a Li-lon rechargeable battery to avoid memory effect and increasing battery working life, thanks to the intelligent charger device built into the SRC 2756 case.



PAVILION HEADPHONES SPH 2605 p/n 171.80

p/n 171.80.035



SPECIFICATIONS SDR 2599

BATTERY TYPE	LITHIUM RECHARGEABLE
BATTERY CAPACITY	3,7 V TO 1.800 mA/h
AVERAGE AUTONOMY	UP TO 24 HOURS
	WHEN USED WITH 16 Ohm HEADPHONE
CHARGING TIME	MAX 6 HOURS
SWITCH ON SYSTEM	WITH KEY
	(TOGETHER WITH THE HEADPHONE CONNECTED)
SWITCH OFF SYSTEM	DISCONNECTION OF THE HEADPHONE
SWITCH OFF SYSTEM	ABSENCE OF TELEMETRY DATA
AUTOMATIC	OR IN CASE OF MINIMUN VOLTAGE
LEVEL INDICATION BATTERY	FLASHING RED LED (1 HOUR STILL)
DISPLAY	LED TYPE

RF CHARACTERISTICS

RECEIVER TYPE	SUPERETERODINA
	DOUBLE CONVERSION DIVERSITY
OPERATING FREQ. RANGE	UHF: 800 TO 869,3 MHz
CHANNEL FOR RECEIVER	99
CHANNEL SPACING	700 kHz
TYPE OF DE-MODULATION	DIGITAL GMFSK
AUDIO DECODER	DIGITAL SIGNAL PROCESSOR
SENSITIVITY	-98 dBm
ANTENNA	2 INTERNAL, DIVERSITY

AUDIO SPECIFICATIONS

MODE	MONO
AUDIO OUTPUT POWER	0,5 W @ 16 Ohm (DIGITAL AMPLIFIER)
S/N RATIO	80 dB DIN AUDIO
FREQ. RESPONSE	20 TO 5.500 Hz +/-1dB
CONNECTOR	JACK 3.5 MM

NOTE: FIRMWARE UP-GRADABLE FROM PC THROUGH USB WHEN THE RECEIVER IS PLACED IN THE RECHARGING CASE / FACTORY DEFAULT CONFIGURATION DOWNLOAD FROM THE RECHARGING CASE / REAL TIME ALGORITHM ERROR CORRECTION.

The receiver is able to detect up to 99 different channels in case more Forum 2000 systems need to work together in the same environment at the same time. The double encrypting facility is guaranteed by using a programmable pod included in the case SRC 2756.

FORUM | ANALOG INTERFACE 2000 | AND RECHARGING CASE



SPECIFICATIONS SAI 2855

MAIN SUPPLY

IVIAIIV JOI I LI	70 vac
POWER CONSUMPTION	7 W
AUDIO SPECIFICATIONS	
AUDIO INPUTS BALANCED	5, XLR CONNECTOR, VARIABLE GAIN
AUDIO INPUTS UN-BALANCED	5, RCA WITH VARIABLE GAIN
AUDIO OUTPUTS BALANCED	5, XLR WITH VARIABLE VOLUME
AUDIO OUTPUTS UN-BALANCED	5, RCA WITH VARIABLE VOLUME
INPUT LEVEL	3 V MAX
INPUT GAIN	40 dB VARIABLE
INPUT INPEDANCE	10 kOhm
OUTPUT LEVEL	3 V
OUTPUT IMPEDANCE	600 Ohm
S/N RATIO	85 dB DIN AUDIO
FREQ. RESPONSE	20 - 13 kHz +/-1dB

NOTE: FIRMWARE UP-GRADABLE FROM USB INTERFACE / MUTING PULSE PER INPUTS/OUTPUTS / PRESET MUTING SELECTABLE WITH KEY / LINK BETWEEN FMU 9100 AND INTERPRETER CONSOLES.

ANALOG INTERFACE SAI 2855

p/n 171.80.022

SAI 2855 is a rack unit interface able to manage 5 analogue inputs and 5 analogue outputs to and from the language channels digital system bus.

It is equipped with XLR and RCA connectors to permit the recording of 5 translated languages and to send 5 audio channels into 5 slots of the simultaneous translation system; this is important, for instance, when is needed to send to the delegates (having SDR 2599 wireless receivers or the Forum 9000 series FMS 9411 microphone consoles) pre-translated contributions alternative to the ones processed by the interpreters. LED signal indicators and mute buttons are available on each channel. A smart pre-set facility to "ON" and "OFF" group of channels is available too.





SPECIFICATIONS SRC 2756

IVIAINS SUPPLY	TTU / 240 AUTUMATIC
POWER CONSUMPTION	150 W
GENERAL SPECIFICATIONS	
MAX NUMBER OF RX PER CASE	56 RECEIVERS SDR 2599
PROGRAM/ENCRYPTING INTERFACE	USB
CHARGING TIME	MAX 6 HOURS
CHARGING CURRENT	480 mA MAX
CHARGER TYPE	CONSTANT VOLTAGE AND CURRENT
CHARGING INDICATIONS	LEDS ON EACH RECEIVER
CHARGING PROCESS	INDEPENDENT PER EACH RX

NOTE: DISPLAY AND USB INTERFACE FOR FIRMWARE UPGRADE AND ENCRYPTION / ENCRYPTING PRESETS AVAILABLE IN THE CASE / RESET OF ALL RECEIVERS STORED IN THE CASE.

RECHARGING CASE SRC 2756

p/n 171.80.018

The SRC 2756 is a strong and practical recharging and transport case, allowing the smart charging of 56 receivers and the programmability/ implementation of the double encrypting facility through a dedicated POD present inside the case.

Recharging process is independent for each receiver and it is conveniently indicated. A dedicated USB connection is available to upload the unique code. The SRC 2756 has a main socket to link a second case and the charging can be done with the cover positioned.



